SET KARTELL BY LAUFEN

Countertop small washbasin, shelf right 81533.4



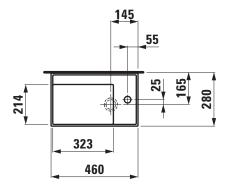
TECHNICAL DATA

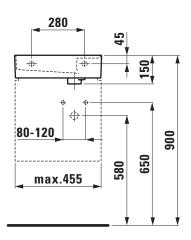
Order no.	81533.4
Certified to	EN 31
Dimensions	460 x 280 mm
Basin capacity	not specified
Specification	with special hidden drain
	Charge 111 – 1 centre tap hole, without overflow
Special specification	Charge 112 - without tap holes, without overflow
Weight	8,0 kg
Mounting acc. incl.	Valve pre-assembled
	Charge 111, 112 – valve without overflow
	always open, order no. 89830.1
Mounting acc. excl.	Siphon DN 32 chrome, order no. 89394.7
	Mounting set M10 x 140 mm,
	order no. 89988.2
Colours	see colour table

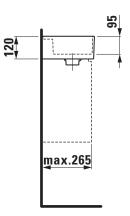
SPECIFICATION TEXT

Countertop small washbasin KARTELL BY LAUFEN, SaphirKeramik EN 31, dimensions 460 x 280 mm 1 centre tap hole, without overflow, valve without overflow always open Special feature: with special hidden drain, valve pre-assembled Further options / accessories: Surface refinement LCC (only white), without tap holes and overflow, 1 centre tap hole with hidden overflow, bathtubs, shower trays, furniture, accessories Order no. \$1533.4

TECHNICAL DRAWINGS / S 1 : 20







L众UFEN